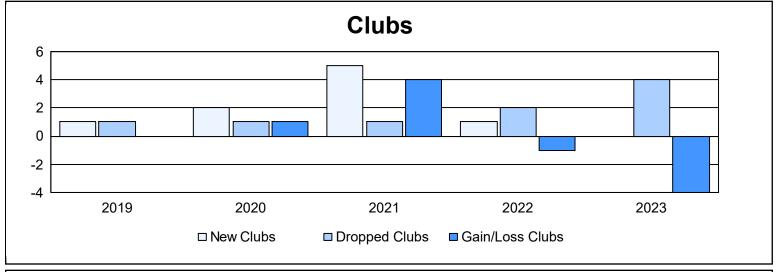
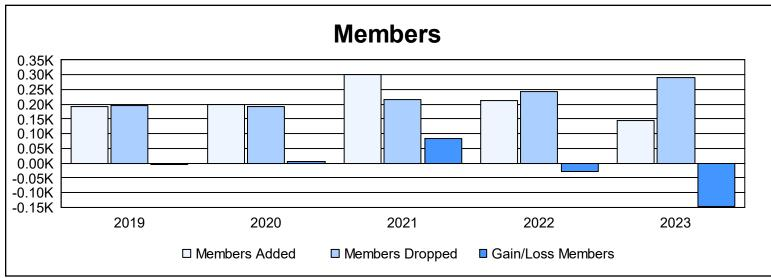
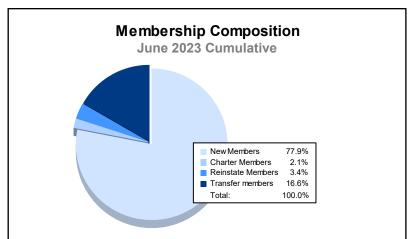
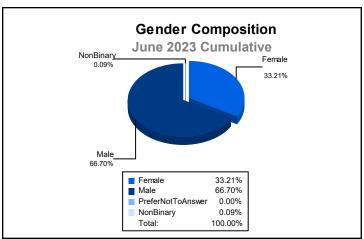
District 201V3 As of June 2023 Cumulative

Year	New Clubs	Dropped Clubs	Gain/ Loss Clubs	New Members	Charter Members	Reinstate Members	Transfer Members	Total Member Added	Total Members Dropped	Gain/ Loss Members
2018-2019	1	1	0	141	21	5	24	191	196	-5
2019-2020	2	1	1	124	46	16	14	200	193	7
2020-2021	5	1	4	179	116	2	4	301	216	85
2021-2022	1	2	-1	143	46	4	20	213	243	-30
2022-2023	0	4	-4	113	3	5	24	145	292	-147
Average	2	2	0	140	46	6	17	210	228	-18









MBR0065 Page 2 of 2 5/10/2024 0:26:52PM